Assessment ideas for an Al enabled world $\star \star \star \star \star$

A menu of ideas to provoke discussion and reflection around assessment approaches in higher education.

The focus is on assessment design that enables students to develop foundational knowledge, skills and attributes that will help them thrive in an AI enabled world (with or without AI assistance).

Menu design is based on Lydia Arnold's 'Top trumps (2022) and examples are drawn from Arnold and others- see end card for sources.

Collated and customised by Isobel Bowditch. Card design by Lene Marie Kjems.



About this resource

Each card outlines

- Type of assessment task
- Corresponding assessment type in UCL's <u>Assessment Operating Model</u>. See slide 3 for key.
- The learning that it assesses and develops with reference to <u>Bloom's taxonomy</u>, personal and professional capabilities and AI literacy.
- Appropriate formats
- Rating on some key characteristics of assessment. See slides 4 and 5 for key.
- Where appropriate, whether the activity is suitable for specific disciplinary areas

Student activities	Assesses	Academic integrity
statent activities	Analysis	★★★★
 Students are provided with an existing case study or multiple ones with similar features. 	 Application, Critical evaluation	Authenticity $\star \star \star \star$
2. They are asked to read thoroughly, take notes and	Develops Independent study Confidence 	Challenge 🛧 🛧 🛧
ebate with AI		Product
		isoming
dent activities		FC
activities		c
itudents choose (or are provided with) a Jajor question or challenge in the state of the	Assesses	
addrifts choose (or are provided with) a najor question or challenge in their field or scipline.	Critical evaluation Acad Problem solving	emic integrity
there	Al literacy	· •
as an individual or an	Auth	nticity
s to ChatGPT (or other group activity, thou and	Devol	inticity
ther as an individual or group activity, they present s to ChatGPT (or other AI text generator) and gage in a debate with AI hur generator) and	• Confidence	*
¹⁰⁴ as an individual or group activity, they present s to ChatGPT (or other AI text generator) and gage in a debate with AI by questioning.	Develops XXX	*
responses (very	• Confidence	*
a chattorr (or other AI tox generator) and gate in a debate with AI by questioning AI road test	• Confidence 🔨 🔨	
responses (very	• Confidence 🔨 🔨	
responses (very	Develops ** Confidence Challes * Interfidence Challes	F C
Al road test Student activities	Develops Confidence Challes	F C
Al road test Student activities 1. The student uses Al to generate a short (200 word)	Develops ** Confidence Challes * Interfidence Challes	F C
Al road test Student activities 1. The student uses Al to generate a short (200 word) response to an open question.	Develops Confidence Challes Assesses Critical thinking Group work Develops	F C
Al road test Student activities 1. The student uses Al to generate a short (200 word) response to an open question. 2. They individually complete a pro forma which	Develops Confidence Assesses Assesses Critical thinking Group work Develops Good academic writing	F C
Al road test Student activities 1. The student uses Al to generate a short (200 word) response to an open question.	Develops Confidence Challes Assesses Critical thinking Group work Develops	F C
Al road test Student activities 1. The student uses Al to generate a short (200 word) response to an open question. 2. They individually complete a pro forma which includes elements in the Al-generated answer such	Develops Confidence Challes Assesses - Critical thinking - Group work Develops - Group work Develops - Group work Develops - Group work Develops - Group work	F C Academic integrity Authenticity Challenge Product
Al road test Student activities 1. The student uses Al to generate a short (200 word) response to an open question. 2. They individually complete a pro forma which includes elements in the Al-generated answer such as quality of writing (language, references, argument etc).	Develops Confidence Confidence Challe Assesses Critical thinking Group work Develops Good academic writing practice in referencing and summarising Formats	F C Academic integrity Authenticity Challenge Product
Al road test Student activities 1. The student uses AI to generate a short (200 word) response to an open question. 2. They individually complete a proforma which includes elements in the AI-generated answer such as quality of writing (language, references, argument etc). 3. In small groups students discuss their findings.	Develops Confidence Challes Assesses - Critical thinking - Group work Develops - Group work Develops - Group work Develops - Group work Develops - Group work	F C
Al road test Student activities 1. The student uses Alt ogenerate a short (200 word) response to an open question. 2. They individually complete a pro forma which includes elements in the Al-generated answer such as quality of writing (language, references, argument etc). 3. In small groups students discuss their findings. 4. They then give a joint presentation on the process	Develops Confidence Confidence Challe Assesses - Critical thinking - Group work Develops - Group work Develops - Group work Developa - Group work Developa - Group work -	F C Academic integrity Authenticity Challenge Product Learning
Al road test Student activities 1. The student uses AI to generate a short (200 word) response to an open question. 2. They individually complete a proforma which includes elements in the AI-generated answer such as quality of writing (language, references, argument etc). 3. In small groups students discuss their findings.	Develops Confidence Confidence Challe Assesses Critical thinking Group work Develops Good academic writing practice in referencing and summarising Formats The conversation and presentation can be in class or online via Teams. The presentation could also	F C Academic integrity Authenticity Challenge Product Learning Staff demand
Al road test Student activities 1. The student uses Al to generate a short (200 word) response to an open question. 2. They individually complete a pro forma which includes elements in the Al-generated answer such as quality of writing (language, references, argument etc). 3. In small groups students discuss their findings. 4. They then give a joint presentation on the process	Develops Confidence Confidence Challe Assesses - Critical thinking - Group work Develops - Group work Develops - Group work Developa - Group work Developa - Group work -	F C Academic integr Authenticity Challenge Product Learning
Al road test Student activities 1. The student uses Ai to generate a short (200 word) response to an open question. 2. They individually complete a pro forma which includes elements in the Al-generated answer such as quality of writing (language, references, argument etc). 3. In small groups students discuss their findings. 4. They then give a joint presentation on the process	Develops Confidence Confidence Challe Assesses - Critical thinking - Group work Develops - Group work Develops - Group work Developa - Group work Developa - Group work -	F C

Assessment Operating Model – Key

The <u>Assessment Operating Model</u> at UCL identified 6 types of summative assessments/exams. These cards use abbreviations listed in this table:

Assessment Operating Model category	Кеу
Controlled Condition Exams	CCE
Take-Home Papers /Open Book	OB
Quizzes & In-class Tests	Q
Practical Exams	PE
Coursework and other Assessments	C

Also included in key: Formative: **F** (Any form of assessment in which the goal is to give students feedback about their work while it is in progress, to help students correct errors or missteps, or to improve the work along the way to the final product)



The star ratings on these cards show one perspective on the characteristics of each assessment type – users should debate and discuss these judgements and come to their own view. The ratings relate to key areas of assessment design and priorities.

AuthenticityOften mirroring real life, complex challenges, authentic
assessments have diverse outputs and focus on 'process' as well as
product. They equip students to work with uncertainty and caused
them to reflect meaningfully on their learning.ChallengeThe effort required to construct or produce meaning or knowledge

rather than simply re-producing meaning and knowledge as created by others.

2. Star ratings explained/cont.




ProductThe outcome enables students to demonstrate learning by engaging in
complex performance, creating a significant product or accomplishing a
complex task, using higher order thinking, problem-solving and often
creativityLearningThe level of active learning students engage in during the assessment
either through feedback opportunities or metacognition (learning how to
learn).

Staff demandThe manageability of different assessments in different circumstances.This could be the support students need in terms of developing certain
capabilities such as AI literacy or critical thinking, providing feedback
opportunities or in the assessment mechanisms.

SustainabilityThe possible impact of the assessment beyond the programme i.e. howmuch the assessment can influence key issues.

How to use the cards



- Flick through the cards and look for ideas of what types of assessment you might try.
- With colleagues, discuss their feasibility and whether you agree with the criteria ratings provided. How might you strengthen some of the 'scores'?
- Can you add any criteria or ratings that are priorities for you?
- You can fill in the blank cards at the end of the pack as you discuss 'what else?'
- Consider making a set of cards for your Faculty/department.

Al case studies

Student activities

- Students select a real-world example where AI has influenced an aspect of practice e.g. voting in a political election, financial decision making, parole decisions in law, medical diagnosis.
- 2. They then analyse the implications and consequences of the example evaluating the role that plays in careers which may be aligned to their discipline and which requires specialist application.
- 3. They can also identify some key skills or capabilities that they may need to improve on or develop in their chosen career/ possible future career options.

Assesses


- Contextual intelligence
- Professional application of AI
- Critical evaluation

Develops

- AI literacy including ethics and data protection
- Metacognition

Formats

 Student's findings could be documented in a blog, presentation or written document.



 $\frac{\text{Challenge}}{\star \star \star \star}$

Product

 $\underbrace{\mathsf{Learning}}_{\bigstar\bigstar\bigstar\bigstar\bigstar}$

Staff demand $\star \star \star$

Al generated research leads

C F

Suitable

• Range of disciplines where research proposals are part of the assessment.

Student activities

- 1. Students use AI to identify which current debates and complex challenges are happening in their profession or discipline and which are in need of resolution.
- 2. They can then either explore through further research or phenomenon-based learning approach and write up a research proposal OR the research leads exercise can be an end in itself where students present their findings with commentary and links to resources.

Assesses

- Research skills
- Critical evaluation
- Disciplinary/professional kn owledge

Develops

- Prompt engineering skills
- Creativity

Formats

- Student can present findings live or prerecorded along with supplementary written evidence.
- Research proposal would normally be written perhaps using a template.







 $\underbrace{\mathsf{Learning}}_{\bigstar\bigstar\bigstar\bigstar\bigstar}$

Staff demand $\star \star \star$

Sustainability ★★

Al prompt competition

C F

Student activities

- 1. Identify a major question/challenge in your discipline, preferably with no clear solution.
- 2. Collaborate on developing and agreeing 5-10 criteria for assessing AI generated responses to the question e.g., does it reference more than one theoretical perspective?
- 3. Individually write a prompt for AI to answer the question.
- 4. In small groups use their criteria to judge the responses of other students and rate the AI prompts/responses from best to worst.
- 5. Write up a report/reflection on the process.

Assesses

- Critical evaluation
- Problem solving
- Al literacy (e.g. prompt engineering)
- Reflection

Develops

- Collaboration
- All of the above

Formats

- Online forums or inclass activities (step 1-3)
- Written document or presentation as live /recorded oral, PPT or video. (step 4-5)



 $\overset{\text{Challenge}}{\star} \star \star \star$

 $\overset{\mathsf{Product}}{\star} \star \star$

 $\overset{\text{Learning}}{\star} \overset{\star}{\star} \overset{\star}{\star}$

Staff demand $\star \star \star$

Al road test

C F

Student activities

- 1. The student uses AI to generate a short (200 word) response to an open question.
- 2. They individually complete a pro forma which includes elements in the AI-generated answer such as quality of writing (language, references, argument etc).
- 3. In small groups students discuss their findings.
- 4. They then give a joint presentation on the process and outcomes of their discussions.
- 5. They might also be asked to individually or collaboratively write a better written piece.

Assesses

- Critical thinking
- Group work

Develops

 Good academic writing practice in referencing and summarising

Formats

- The conversation and presentation can be in class or online via Teams.
- The presentation could also be a pre-recorded video (e.g., using PPT)




Challenge $\star \star \star \star$

Product

 $\overset{\text{Learning}}{\star} \star \star \star$

Staff demand ★ ★



Al solution finder

C F

Suitable

• Range of disciplines but could be of particular use post placement where students have had experience of real-world work-based challenges.

Student activities

- Students appraise current challenges in a specific professional or disciplinary field and investigate where AI could offer opportunities OR identify a challenge themselves (new or predicted).
- 2. They then present rationale for selection of the challenge (why it is a priority) and a plan for how AI might help to resolve it.
- 3. They could then present this to work based colleagues/managers for feedback where relevant.

Assesses


- Creativity and divergent thinking
- Contextual intelligence
- Al literacy
- Ai technical understanding
- Research

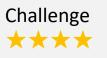
Develops

- Imagination
- Professional confidence

Formats

- Presentation (live or prerecorded)
- Written document
- Blog post







 $\underbrace{\mathsf{Learning}}_{\bigstar\bigstar\bigstar\bigstar\bigstar}$

Staff demand $\star \star \star$

Sustainability ★★★

AI think pair share

C F

Student activities

- 1. Students individually identify a key challenge in their field or discipline.
- 2. Using three different types of prompts, they generate a response from an AI text generator.
- 3. They pair up to exchange notes on the process and whether the outputs were correct, surprising etc.
- 4. Individually, they then refine their prompt to generate a final AI output and log the changes they make.
- 5. They submit this output along with their prompt, improved AI response, added content highlighted and a reflection about the pre work in pairs.

Assesses

- Critical thinking
- Evaluation
- Al literacy

Develops

- Independent thinking
- Confidence
- Reflection

Formats

- In class or Teams. Output will be in written format.
- Students can use Track Changes in MS Word or Suggesting in Google Docs to make and log changes.



 $\frac{\text{Challenge}}{\star \star \star \star}$

 $\frac{\text{Product}}{\star \star \star}$

 $\underbrace{\mathsf{Learning}}_{\bigstar\bigstar\bigstar\bigstar\bigstar}$

Staff demand ★★★

Analyse public data

C CC F

Student activities

- Students locate open-source live data sets (e.g. from sources such as Google Trends, WHO, Earth Data and governments) to help answer current pressing questions associated with their discipline (that they have either identified or been provided with). For arts subjects this could mean exploring open access repositories.
- 2. Using a set of criteria they evaluate the data from a user perspective.
- 3. They can then select and work with data to generate an output such as policy proposal, infographic or documentary.

Assesses

- Cultural intelligence
- Evaluation
- Data literacy
- Application

Develops

- Research skills
- Ethical and contextual understanding.

Formats

 For evaluation this could be a proforma or report but if used for product this could take a variety of forms.





 $\frac{\mathsf{Product}}{\star \star \star}$

 $\underbrace{\mathsf{Learning}}_{\bigstar\bigstar\bigstar\bigstar\bigstar\bigstar\bigstar}$

Staff demand $\star \star \star$

Sustainability ★★★

Annotated bibliography

C F

Student activities

- 1. The student compiles a list of sources (written/other media), including a diverse range of authors e.g. from different cultural, racial or class backgrounds who identify as LGBTQ, disabled or other characteristics.
- 2. They summarise their choice of material, providing a brief explanation of its application to their area of study.
- 3. For at least 2 entries they provide a more in-depth discussion /critique of the material and why they think it is an important addition to the curriculum.
- 4. Lists are shared with peers and each student commits to following up on at least one source from another's list.
- 5. Each student submits their annotated list with commentary about their learning throughout the process

Assesses

- Cultural intelligence
- Evaluation
- Analysis
- Understanding

Develops

- Independent study
- Critical reflection
- Self-evaluation
- Information literacy

Formats

- Online reference tools

 e.g. Moodle Glossary, Talis
 Elevate, Zotero for
 formative.
- For summative, a document or presentation (live or recorded)

Authenticity $\star \star \star$

 $\overset{\text{Challenge}}{\star} \star \star$

 $\stackrel{\mathsf{Product}}{\star}$

 $\overset{\text{Learning}}{\star} \star \star \star$

Staff demand $\star \star \star$

Case study (provided)

C F

Student activities

- 1. Students are provided with an existing case study or multiple ones with similar features.
- 2. They are asked to read thoroughly, take notes and highlight key areas included in the case studies.
- They then identify the 2 3 key problems, why they exist, how they impacted the organisation/s, who is responsible and whether they think the solutions offered are viable (and if not why not).
- Students then present their findings as a presentation (live or pre-recorded) including a reflection on what professional or theoretical models they think are useful in interpreting these case studies.

Assesses

- Analysis
- Application
- Critical evaluation

Develops

- Independent study
- Confidence
- Relating theory to practice
- Understanding of professional contexts

Formats

 In-class or Teams presentation (PPT for example) or video submission for pre-recorded piece.





 $\overset{\mathsf{Product}}{\star} \star \star$

 $\frac{1}{2} \times \frac{1}{2} \times \frac{1}{2}$

Staff demand \star

Case study (student led)

C F

Student activities

- 1. Students identify a real-life issue or challenge in their discipline or professional context or organization.
- In groups, students discuss their issues, possible explanations, data and any solutions they are thinking about.
- Depending on the level of the student EITHER:

 a. based on group discussion, produces a draft proposal for a research informed case study (what data is needed, which stakeholders, analysis methodology, hypothetical solutions etc) for presentation to the class OR
 b. conduct small-scale research by gathering data/interviews, analysis and producing a report and recommendations for presentation to stakeholders.

Assesses

- Analysis
- Application
- Critical evaluation

Develops

- Confidence
- Relating theory to practice
- Understanding of professional contexts

Formats

 In-person or Teams presentation (PPT for example) to audience







 $\frac{\text{Learning}}{\star \star \star \star}$

Staff demand $\star \star \star$

Chatbot research

C F

Suitable

• For areas related to business, healthcare, legal or product design.

Student activities

- 1. Students identify a query related to their discipline that they would like help with.
- 2. They research relevant websites using Chatbot assistants, submit their query to the bot and keep a document of the conversation.
- 3. They evaluate the experience using a set of agreed criteria and make recommendations for improvement.
- 4. They then write an email to the company about their experience with recommendations.
- 5. The final submission includes documentation of the conversation, reflections on key characteristics, the company email and any response received.

Assesses

- Communication
- Research
- Problem solving
- Evaluation

Develops

• Understanding of user experience

Formats

 Documentation in written form (including screenshots, criteria used for evaluation, links etc)



Challenge $\star \star \star$

 $\frac{Product}{\star \star \star}$

 $\underbrace{\mathsf{Learning}}_{\bigstar\bigstar\bigstar\bigstar\bigstar}$

Staff demand ★★★

Collections

C F

Student activities

- Students select and organise information for a given context (e.g. music, or film performances for a festival, poems for a publication, equipment for a new veterinary practice, products for a new fashion retail website) and provide a critical narrative to explain their choices for inclusion or exclusion of material.
- 2. Feedback can be sought at various stages of the process through group discussion or one-to-ones.
- The next step could be to ask students to produce or stage the final event, publication, website or exhibition **OR** to be more manageable for large cohorts ask them to produce a mixed media output with supporting documentation.

Assesses

- Critical evaluation
- Contextual intelligence
- Organisation
- Planning

Develops

- Self efficacy
- Assessment literacy

Formats

- Depends on the student's project and area of interest.
- Final submissions for assessment could be made in written form with links/images and documentation.





 $\underbrace{\mathsf{Learning}}_{\bigstar\bigstar\bigstar\bigstar\bigstar\bigstar\bigstar}$

Staff demand $\star \star \star$

Sustainability ★★★

Consultant report: professional futures C F

Student activities

- 1. Students explore the role of AI in their discipline or professional areas.
- 2. Students research or imagine how AI may influence their future career e.g. through news articles, speaking to others, looking at webinars on the subject.
- You may want to develop the task by inviting in guest speakers and providing opportunities for Q&A.
 Students can also contribute to discussion forums or work collaboratively.
- 4. Students can then individually/ in group produce a consultant report for a professional body. They might also create an action plan evaluating their current strengths and areas for development in terms of Al /technical skills.

Assesses

- Contextual intelligence
- Research
- Presentation and communication skills
- Synthesis of ideas

Develops

- Professional skills and knowledge
- Assessment literacy

Formats

 Webpage, Blog, video, podcast or written publication.





 $\underbrace{\mathsf{Learning}}_{\bigstar\bigstar\bigstar\bigstar\bigstar}$

Staff demand $\star \star \star$

Sustainability ★★

Style and profile

C F

Suitable

• For disciplines such as creative writing, art, design, film where style signatures are key.

Student activities

- 1. Students use AI to generate a range of outputs in different genres or styles.
- 2. They then consider which aspects of the output are true to the original and where it differs or misrepresents. An example would be creative writing. Ask AI to generate some text in the style of different authors, then examine aspects such as sentence formation, word selection, punctuation and grammar, etc.
- 3. Students document their thinking.
- 4. Another application may be to ask students to produce work 'in the style of' then compare with the AI output (as well as the original).

Assesses

- Critical evaluation
- Understanding of creative practice and genres.
- Analysis

Develops

- Al literacy
- Individual creative practice

Formats

- A range of AI tools could be used depending on purpose.
- The output could be presentation (live or recorded video), document or Blog post





Product

 $\underbrace{\mathsf{Learning}}_{\bigstar\bigstar\bigstar\bigstar\bigstar}$

Staff demand ★★★

Sustainability $\star \star$

Create a teaching resource

C F

Student activities

- Students are asked to create a collaborative resource to teach others about a specific topic e.g. to help future students avoid common errors or misconceptions, and assists them in key academic skills such as critical thinking.
- 2. As a group they agree on a chosen medium or platform and what topic/aspect of a topic each individual will cover.
- 3. Group reviews and revises final resources
- 4. Once completed students are assessed both on group collaboration and individual contribution
- 5. Remember to ask students for permission to use their work with future cohorts.

Assesses

- Metacognition
- Collaboration
- Communication
- Grasp of subject knowledge

Develops

- Assessment literacy
- Digital skills

Formats

- Blog, video or interactive resource,
- Written document depending on what students agree.

Authenticity

 $\frac{\text{Challenge}}{\star\star\star\star}$

 $\mathbf{Product}\\ \mathbf{\star \star \star \star}$

 $\underbrace{\mathsf{Learning}}_{\bigstar\bigstar\bigstar\bigstar\bigstar\bigstar\bigstar}$

Staff demand ★★

Data explainer

C F

Student activities

- Students are directed to a data set e.g. business accounts or product testing measurements and asked to perform appropriate calculations and interrogation.
- 2. They could compare calculations done on specialist data sets with those obtained from generative AI.
- 3. They then describe the steps that they went through as if explaining to a client, patient or colleague, taking the form of a simulation.
- 4. They are asked to draw conclusions and make recommendations. They might use data visualisations to summarise findings.

Assesses

- Understanding (deep knowledge)
- Data Analytics
- Evaluation
- Communication

Develops

• Metacognition

Formats

 Documentation of steps plus final 'report' could be written, pre-recorded audio or live oral.



Challenge $\star \star \star$

 $\mathbf{roduct} \\ \mathbf{\star \star \star \star} \\ \mathbf{\star} \\ \mathbf{\star$

 $\underbrace{\mathsf{Learning}}_{\bigstar\bigstar\bigstar\bigstar\bigstar}$

Staff demand $\star \star \star$

Debate with AI

C F

Student activities

- Students choose (or are provided with) a major question or challenge in their field or discipline.
- 2. Either as an individual or group activity, they present this to an AI text generator) and engage in a debate with AI by questioning the responses (you may have to provide some guidance around questioning strategies).
- The students then individually produce an argumentative essay based on their dialogue with AI – evaluating both their own position and that of AI.

Assesses

- Critical evaluation
- Problem solving
- Al literacy

Develops

- Confidence
- Independent thinking
- Perspective

Formats

- AI text generator e.g., ChatGPT
- Group debate in class, via Teams or asynchronously via Moodle
- Essay could be written, video or audio

Authenticity

 $\frac{\text{Challenge}}{\star \star \star \star}$

 $\frac{\mathsf{Product}}{\star \star \star}$

 $\underbrace{\mathsf{Learning}}_{\bigstar\bigstar\bigstar\bigstar\bigstar\bigstar}$

Staff demand ★★★

Design a quiz

C F

Suitable

• For disciplines where students undertake calculations e.g. engineering or accounting.

Student activities

- Before starting, tutors will need to discuss question design with students – what 'good distractors' (i.e. wrong answers) look like and how to avoid 'giveaways.'
- 2. Students individually research question material, answers and feedback they will provide. They might use AI to generate some initial ideas but will have to interrogate responses.
- 3. They then share with others for peer review and revise where necessary.
- 4. After quality checking /assessment, quizzes can be used by future cohorts for formative assessment.

Assesses

- Foundational knowledge
- Research
- Evaluation
- Metacognition

Develops

- Confidence in ability to be producer of knowledge
- Collaboration

Formats

 This could be provided as word document or a collaborative interactive quiz (if IT permissions allow) Authenticity

 $\frac{\text{Challenge}}{\star \star \star \star}$

 $\frac{Product}{\star \star \star}$

 $\underbrace{\mathsf{Learning}}_{\bigstar\bigstar\bigstar\bigstar\bigstar}$

Staff demand $\star \star$

Sustainability ★★

Design and build

Student activities

- 1. Students design a product that addresses a real-life problem e.g. practical solution for engineering or computing, a professional development template for a business student.
- 2. Once a draft is prepared they present to peers and/or stakeholders for feedback.
- 3. Students can use AI for brainstorming ideas, refining presentations, checking calculations, seeking advice on component selection etc.
- They produce a reflective narrative (or exhibition) to accompany their product, documenting the design process, decisions made, team-work and relevant stakeholder engagement.
- 5. Realistic management of scope of brief and available resources is essential.

Assesses

- Metacognition
- Research
- Social intelligence
- Application
- Practical competence

Develops

- Confidence
- Assessment literacy
- Collaboration

Formats

- Depends on the nature of the project.
- Final submission can be portfolio, blog, written document or presentation (live or recorded)



Challenge $\star \star \star \star$

 $\begin{array}{c} \mathsf{Product} \\ \bigstar \bigstar \bigstar \bigstar \bigstar \end{array}$

 $\underbrace{\mathsf{Learning}}_{\bigstar\bigstar\bigstar\bigstar\bigstar\bigstar\bigstar}$

Staff demand $\star \star \star \star \star$

Design a non-Al assessment

C F

Student activities

- 1. Students use an AI text generator to answer an essay question about a major question or challenge in their field or discipline.
- In groups or individually they write down 5 things they learned about the topic from the AI text generator and reflect on what they learned from this software and/or what they didn't learn.
- 3. Students then design a new assignment that doesn't allow for the use of AI but that allows them (or other students) to demonstrate their learning.

Assesses

- Critical evaluation
- Problem solving
- Groupwork
- Al literacy


Develops

- Assessment literacy
- Self-efficacy

Formats

- AI text generator e.g., ChatGPT
- Group discussion in class, via Teams or asynchronously via Moodle
- Final output could be written, video or audio submission





 $\mathbf{Product}\\ \mathbf{\star \star \star \star}$

 $\underbrace{\mathsf{Learning}}_{\bigstar\bigstar\bigstar\bigstar\bigstar}$

Staff demand ★★★

Digital field guide

C F

Student activities

- Students use digital sources of information to create virtual field guides about specific sites (natural world, archaeology, heritage, architecture, geology etc). If using AI sources, these need to be evaluated for accuracy, bias and so on.
- 2. Using a range of media, students collate an in-depth description or analysis of particular species, landscape feature or place. Subject can be chosen by students or allocated.
- 3. This can be undertaken individually or as a group.
- 4. Completed guide is published online with QR codes to enable users to use the field guide to enhance their engagement with the environment.

Assesses

- Critical evaluation
- Social and cultural intelligence
- Digital literacy (including AI)
- Subject knowledge

Develops

- Collaboration
- Communication

Formats

 Blogs or website, downloadable PDF.





 $\begin{array}{c} \mathsf{Product} \\ \bigstar \bigstar \bigstar \bigstar \bigstar \end{array}$

 $\underbrace{\mathsf{Learning}}_{\bigstar\bigstar\bigstar\bigstar\bigstar\bigstar\bigstar}$

Staff demand $\star \star \star$

Documentary assignment

C F

Student activities

- 1. Students use the documentary format to consider aspects of programme material and investigate issues. This can be a simple thought piece or a more complex production (e.g. production team of students, interviews with participants, field work etc).
- They research different documentary styles and identify one to work with, what medium and style to use (audio, video, animation, live action etc) and, if working in groups, identify roles, plan and execute their piece.
 NB: The brief needs to be clear about whether the documentary should take a clear personal position or be more impartial. Also, clarity on stages of production, length of piece and assessment criteria is required (e.g. what is prioritised - production quality, presentation, content, group work etc).

Assesses

- Research
- Communication
- Technical production skills (where relevant)
- Creativity
- Critical thinking

Develops

- Independent thinking
- Groupwork (where relevant)
- Planning and organisation

Formats

• Video, audio, recorded animation or screencast.



Challenge $\star \star \star \star$

 $\begin{array}{c} \mathsf{Product} \\ \bigstar \bigstar \bigstar \bigstar \bigstar \end{array}$

 $\underbrace{\mathsf{Learning}}_{\bigstar\bigstar\bigstar\bigstar\bigstar}$

Staff demand $\star \star \star \star$

Sustainability ★★★

Field viva

Suitable for practice-based disciplines

Student activities

- Students undertake a professional discussion whilst located in an outdoor practice situation (agronomist talking to a farmer, a surveyor talking to a utilities company or environmental scientist talking with a landowner).
- 2. The student will research discussion partner and arrange meeting in situ.
- 3. The live environment should add value to the situation rather than being just a backdrop.
- 4. Student documents meeting with photos and debrief of the experience.
- 5. They will have to seek participants permission for recording and potential help from peers if using video.

Assesses

- Social intelligence
- Emotional intelligence
- Research
- Applied knowledge
- Interviewing skills

Develops

- Confidence
- Understanding of professional context

Formats

- A Blog post would be suitable to host of multimedia submissions like video, audio, written or images.
- Alternatively, submission could be video with documentation.



 $\frac{1}{2} \frac{1}{2} \frac{1}$

 $\begin{array}{c} \mathsf{Product} \\ \bigstar \bigstar \bigstar \bigstar \bigstar \end{array}$

 $\underbrace{\mathsf{Learning}}_{\bigstar\bigstar\bigstar\bigstar\bigstar\bigstar\bigstar}$

Staff demand $\star \star \star \star$

Sustainability ★★

Explain your thinking

C RP OB F

Student activities

- Provide assignment as usual, but in addition require that students to explain at least 8 to 10 steps of their thinking.
- 2. For example, students can describe the steps in their logic, their problem solving or writing process, or the development of their theoretical path.

Assesses

- Reflection
- Problem solving
- Communication
- Research

Develops

- Metacognition
- Digital skills

Formats

 Written document using Track Changes in MS Word or Suggesting in Google Docs, audio or video recording (as interview or talking head).



 $\frac{\text{Challenge}}{\star\star\star\star}$

 $\frac{\mathsf{Product}}{\star \star \star}$

 $\underbrace{\mathsf{Learning}}_{\bigstar\bigstar\bigstar\bigstar\bigstar}$

Staff demand ★★★

Sustainability ★★★★

Imaginary objects exhibition

C F

Suitable for: architecture, design or art contexts Student activities

- 1. Ask students to identify an object, building or product that they would like to design (one that does not currently exist).
- 2. Students generate cross-section drawings of the imaginary object using permitted AI image generators.
- 3. They then translate this into three dimensions for an exhibition.
- 4. In a seminar they discuss the objects with peers
- 5. They need to document the process throughout and finally submit this, a summary of the seminar discussion and their own conclusions about the product.

Assesses

- Creativity
- Critical evaluation
- Al literacy
- Practical competence

Develops

- Imagination
- Confidence

Formats

- Al generated images
- Final assessment could be submitted as a written document or audio/video recording.



Challenge $\star \star \star \star$

 $\begin{array}{c} \mathsf{Product} \\ \bigstar \bigstar \bigstar \bigstar \bigstar \end{array}$

 $\underbrace{\mathsf{Learning}}_{\bigstar\bigstar\bigstar\bigstar\bigstar\bigstar\bigstar}$

Staff demand $\star \star \star \star \star$

Infographic

C F

Student activities

- Students are asked to create an infographic in relation to a specific theme or a topic, selecting and presenting data by making a series of design choices.
- You may have to advise students on free, accessible software they can use to produce this. The infographic does not have to be professional standard; the focus is on the design and flow of information.
- 3. As a supplement to the infographic students also produce a narrative to explain how they made the decisions about what to include and exclude, and how to combine data sets.

Assesses

- Data literacy
- Communication
- Synthesis of complex information
- Presentation skills

Develops

- Data visualisation
- Digital design skills

Formats

- Infographic could be presented in image or live PPT presentation.
- Supporting documentation either written, audio or video.





 $\frac{\text{Product}}{\star \star \star}$

 $\underbrace{\mathsf{Learning}}_{\bigstar\bigstar\bigstar\bigstar\bigstar}$

Staff demand ★★

Learning journal/log

C F

Student activities

- 1. Students document learning, highlighting events such as critical incidents, analyse their own goals and progress against these, and to discuss their values. This activity could translate to sketch books for arts-based disciplines
- Students may have to be supported in understanding what reflection means within a disciplinary area. Exemplars may be useful.
- 3. For assessment a pass/fail rather than a numerical grade can help signal the intrinsic value of this activity. Allow students to select what they want to have marked (e.g. choose three entries) while requiring the whole journal to be shared to demonstrate sustained, commitment to the learning process.

Assesses

- Critical reflection
- Metacognition

Develops

- Assessment literacy
- Self-awareness
- Focus on process

Formats

- Drawings, text, video, audio diaries or multi-media (discipline specific)
- Portfolios or blogs are useful tools or you may have bespoke software for this e.g. in Medicine which is competency based.





 $\underbrace{\mathsf{Learning}}_{\bigstar\bigstar\bigstar\bigstar\bigstar\bigstar\bigstar}$

Staff demand ★★

Sustainability ★★

Live analysis

Student activities

- Students are presented with live information e.g. on live political situations, current debates, media moments, or cultural events.
- 2. They produce an analysis of the causes, lessons, trends, and interventions.
- 3. They can provide this in a way that is discipline specific e.g. 'long-read' news publication, press release, scientific 'viewpoint' article or other analysis rich text.

Assesses

- Critical analysis
- Divergent thinking
- Subject knowledge
- Contextual knowledge
- Communication


Develops

Agility in thinking and responding to unknowns.

Formats

 Written document, Blog, talking head video with presentation





 $\frac{\mathsf{Product}}{\star \star \star \star}$

 $\underbrace{\mathsf{Learning}}_{\bigstar\bigstar\bigstar\bigstar\bigstar\bigstar}$

Staff demand $\star \star \star$

Sustainability ★★★

Micro action research project

C F

Student activities

- 1. Students choose an issue or organisational challenge they would like to address.
- 2. They identify relevant literature/research to inform their approach, which stakeholders they will work with, the timeline, evaluation methods and what support they will need.
- 3. With key stakeholders they design an organisational improvement project, identifying and implementing one small scale intervention they believe will have a positive impact.
- 4. They present findings to the organisation in question, complete a report and submit this with feedback from the organisation and supporting documentation for their assessment.

Assesses

- Research
- Problem solving
- Collaboration
- Evaluation

Develops

- Links between theory and practice
- Ethical mindset
- Project/change management

Formats

 Blog, Portfolio, video/oral presentation or written report for final submission



Challenge $\star \star \star \star \star$

 $\underbrace{\mathsf{Learning}}_{\bigstar\bigstar\bigstar\bigstar\bigstar\bigstar\bigstar}$

Staff demand $\star \star \star \star$

Sustainability ★★★★★

On campus project

Student activities

- 1. Students work in groups on campus-based projects which can encompass social, environmental, educational, or economic issues.
- 2. Students identify a broad areas of focus and campusbased teams (clients) to work with e.g. estates, catering, or laboratories.
- 3. Student teams liaise with appropriate stakeholders (mediated by staff if required) to discuss issues.
- 4. They then work together to produce client briefings, proposed solutions.
- 5. They ask client for feedback and if agreed, client may take up proposal in part or in full .

Assesses

- Divergent thinking
- Planning
- Social intelligence
- Communication
- Collaboration

Develops

- Increased awareness of practical impact of ideas
- Confidence

Formats

- Portfolio of documentation and commentary and/or
- Blog for documenting process and communicating with wider community.



 $\frac{\text{Challenge}}{\star \star \star \star}$

 $\begin{array}{c} \mathsf{Product} \\ \bigstar \bigstar \bigstar \bigstar \bigstar \end{array}$

 $\underbrace{\mathsf{Learning}}_{\bigstar\bigstar\bigstar\bigstar\bigstar\bigstar}$

Staff demand $\star \star \star \star \star$

Patchwork assessment

C F

Student activities

- Students are given a task e.g. to write a policy review of food security reform within a global setting or curate an exhibition on a topic covered in their programme.
- They choose their topic by week three of the module.
- In week 4 + 5 they submit/present short drafts (guidance provided on what this should contain) for feedback from staff and students. AI can be used to generate ideas which can be interrogated, revised and integrated if useful.
- They receive three pieces of feedback on parts of draft (patches).
- They submit/present a final draft but do not receive feedback on sections they had a chance to submit and get feedback on earlier in the module.

Assesses

- Research
- Planning
- Professional skills
- Evaluation
- Problem solving

Develops

- Assessment literacy
- Confidence
- Competence in key skills
- Al literacy
- Learning community

Formats

- Moodle forums, in person, pre-recorded presentations (for formative).
- Final submission depends on task.





 $\overset{\mathsf{Product}}{\star} \overset{\star}{\star} \overset{\star}{\star} \overset{\star}{\star}$

 $\underbrace{\mathsf{Learning}}_{\bigstar\bigstar\bigstar\bigstar\bigstar\bigstar\bigstar}$

Staff demand $\star \star \star \star$

Public meeting

Student activities

- 1. Students research a controversial issue which has implications for communities (e.g. new housing development, medical treatment or a new way of voting in local elections).
- 2. The then undertake research and compile a 15-minute presentation for a public meeting, using evidence-based arguments and ensuring that complex issues are communicated in a way that is accessible.
- 3. They present to the class, asking them to assume the role of the affected community and respond to their questions.

Assesses

- Research
- Communication
- Social intelligence
- Problem solving

Develops

- Public speaking
- Empathy

Formats

 Presentations could be recorded, with questions submitted asynchronously, or they may be given to the group with live questions.



Challenge $\star \star \star \star$

 $\overset{\mathsf{Product}}{\star} \overset{\star}{\star} \overset{\star}{\star} \overset{\star}{\star}$

 $\underbrace{\mathsf{Learning}}_{\bigstar\bigstar\bigstar\bigstar\bigstar\bigstar\bigstar}$

Staff demand $\star \star \star$

Research translation

C F

Student activities

- 1. Students work with researchers to understand how knowledge in their discipline is produced.
- 2. Ask PhD students to come and share their research in classes; allow and encourage students to generate questions.
- Students then 'interpret' the research with some simplified outputs e.g. posters, infographics, technical notes or a few slides. This can be done as a group exercise or as an individual depending on group size. Students may translate one piece of work or choose multiple ideas to represent.

Assesses

- Synthesis of complex ideas
- Analysis
- Communication
- Collaboration (if groupwork)
- Metacognition

Develops

 Understanding of research process and knowledge production

Formats

 Outputs can be produced using simple, available software (Word, PPT, Canva etc).







 $\underbrace{\mathsf{Learning}}_{\bigstar\bigstar\bigstar\bigstar\bigstar\bigstar}$

Staff demand $\star \star \star$

Simulation

Student activities

- 1. Simulations involve scenarios presented to students in in situations which are designed to be very much like the real professional environment e.g law clinic, conference room for a parliament or international convention or clinical situation.
- 2. Students are asked to perform tasks or participate in the situation.
- 3. This can be done through simple role play style approaches or fully immersive and highly equipped facilities (such as clinical settings). Digital or VR simulations may be available in some disciplines.
- 4. These would normally be assessed in situ or, if recorded, via playback.

Assesses

- Metacognition
- Social intelligence
- Adaptability
- Applied knowledge
- Practical competence


Develops

- Confidence
- Resilience

Formats

The context would determine the mode of delivery but students can be asked to submit reflections on learning from the simulation (written, audio, video)





 $\underbrace{\mathsf{Learning}}_{\bigstar\bigstar\bigstar\bigstar\bigstar\bigstar\bigstar}$

Staff demand $\star \star \star \star$

Sustainability ★★

Talk like TED

C CC

Student activities

- 1. Students do a talk as if to a live audience along the lines of a Ted talk on topic of their choosing.
- 2. Students discuss idea with tutor and then start to script their talk. This should have a narrative and ideally personal focus and aim to engage a non-specialist audience.
- 3. This could be done as live event (in person or online) with several students presenting. Pre-recorded material (e.g. talking head or voice over slides dents who are not comfortable in front of live camera.
- 4. Students should be available to answer questions from audience (usually peer group)

Assesses

- Creativity
- Narrative structure
- Presentation skills
- Subject knowledge
- Social intelligence

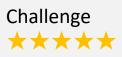
Develops

- Critical reflection following Q & A.
- Confidence
- Metacognition

Formats

- Live/ pre-recorded via Teams or in person event.
- Videos can be submitted with documentation reflecting on experience





 $\mathbf{roduct} \\ \mathbf{\star \star \star \star} \\ \mathbf{\star} \\ \mathbf{\star$

 $\underbrace{\mathsf{Learning}}_{\bigstar\bigstar\bigstar\bigstar\bigstar\bigstar\bigstar}$

Staff demand $\star \star \star \star$

Sustainability ★★

Triple jump

C F

Suitable for clinical settings but also disciplines such as law, surveying, architecture, human resources.

Student activities

- 1. Students are presented with an open problem from within a professional area which has multiple possible ways forward rather than a single answer. The problem is often framed through a role play approach e.g. 'mock clinic' or simulation.
- 2. The student meets with their client/ patient to establish the situation and ask any clarifying questions
- 3. They research the issue using appropriate resources (2-3 hours).
- 4. They then return to client /patient and present recommendations.
- 5. Client/patient feeds back on usefulness of process.

Assesses

- Divergent thinking
- Emotional intelligence
- Communication
- Research

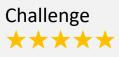
Develops

- Confidence
- Contextual intelligence

Formats

This could be presented as live or recorded conversation and/or with Blog for context and documentation of process and research.





 $\mathbf{Product}\\ \mathbf{\star \star \star \star}$

 $\underbrace{\mathsf{Learning}}_{\bigstar\bigstar\bigstar\bigstar\bigstar}$

Staff demand $\star \star \star \star \star$

Sustainability ★★

Visualise a concept

C F

Student activities

- Students select a term or concept to represent visually. They then write words describing this and generate an AI-generated image from appropriate software
- 2. They then write a five-minute essay describing the image and linking it to the original term/concept.
- 3. Students then adapt their image prompts for the AI image generator to create an improved image reflecting their understanding of the term/concept.
- 4. Students present or submit their images and short reflective pieces.

Assesses

- Conceptual understanding
- Al prompt engineering
- Evaluation

Develops

- Reflection
- Communication
- Writing skills

Formats

Students could present (live or pre-recorded), produce a Blog post or submit a document with imaged embedded.





Product

 $\underbrace{\mathsf{Learning}}_{\bigstar\bigstar\bigstar\bigstar\bigstar}$

Staff demand ★★

Sustainability $\star \star \star$

Work based assessment

Student activities

- 1. This assessment is carried out over a period of time and may include a range of work based tasks relevant to professional context.
- 2. Students are provided with framework to enable them to record, reflect and report on workplace learning and to relate this to the learning they do in class.
- 3. The student can also be tasked with liaising between workplace and institution where appropriate and working with both to ensure channels of communication are maintained and that access to relevant documentation is provided to all concerned. The degree of responsibility will depend on the level of the student.

NB: There needs to be clear communication of expectation, criteria and standards between student, workplace mentors and academic staff.

Assesses

- Contextual understanding
- Practical application
- Professional competence

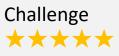
Develops

- Confidence
- Professional experience
- Understanding of relation between practice and theory

Formats

video, audio recordings, portfolio.







 $\underbrace{\mathsf{Learning}}_{\bigstar\bigstar\bigstar\bigstar\bigstar\bigstar}$

Staff demand $\star \star \star \star \star$

Work in progress exhibition

C F

Student activities

- 1. Students create a product or artefact (e.g. vegan food product, musical ident, interior design model, vehicle component prototype).
- 2. They exhibit the product along with the story of its development in a cohort wide event (face-to-face or online).
- 3. Professionals in the field, along with some willing past students, are invited to see the exhibition and offer constructive feedback.
- 4. The feedback is considered and the product refined before submission.
- 5. Students can be marked on the product and their reflection on the process, including their use of feedback.

Assesses


- Creativity
- Presentation
- Procedural capabilities
- Metacognition
- Communication

Develops

- Assessment literacy
- Confidence

Formats

Depending on artefacts this could be physical or digital objects. Reflections and documentation of process could be written or live/ prerecorded audio or video



Challenge $\star \star \star \star$

 $\underbrace{\mathsf{Learning}}_{\bigstar\bigstar\bigstar\bigstar\bigstar\bigstar\bigstar}$

Staff demand $\star \star \star \star \star$

Writing futures (with AI)

C CC

Student activities

- 1. Students are asked to read a range of articles or fiction produced by AI and/or about AI.
- Then ask them to produce their own speculative piece

 either as a short story or hypothetical piece written by a future self-reflecting on both the positive and negative futures of AI enabled writing.

Assesses

- Creativity
- Critical evaluation
- Al literacy

Develops

- Professional perspective
- Writing skills
- Imagination

Formats

- XX
- XX



Challenge $\star \star \star \star$

 $\begin{array}{c} \mathsf{Product} \\ \bigstar \bigstar \bigstar \bigstar \bigstar \end{array}$

 $\underbrace{\mathsf{Learning}}_{\bigstar\bigstar\bigstar\bigstar\bigstar\bigstar\bigstar}$

Staff demand $\star \star \star \star \star$

Content for these cards has been drawn from range of sources, customised or AI-ed where relevant

- Lydia Arnolds Top Trumps
- Lydia Arnold: Striking a Balance: Integrating Al into Assessment Practices
- Maha Bali, John Parkin, Chris Lott in Creative ideas to use AI in education
- Anna Lidfors Lindqvist cited in <u>CRADLE</u> <u>ChatGPT Webinar #3 What have we learnt?</u>
- Mary Richardson: <u>Patchwork assessments</u>
- Mike Sharples in <u>Unesco guide</u> and webinar/events 2023
- Ryan Watkins <u>https://medium.com/@rwatkins_7167/updating-your-course-syllabus-for-chatgpt-965f4b57b003</u>

Also from Isobel Bowditch : Chatbot research, Imaginary objects exhibition (Guardian article inspiration), Micro Action Research, Work based assessment.