

Finding Material for Study and Research

UCL Explore at www.ucl.ac.uk/library/explore searches multiple resources:

All resources

Millions of electronic journal articles and other full-text resources

Journal titles

Serials which UCL Library Services subscribes to in print and/or in digital format

Databases

Indexes of e.g. journal articles for subject specific searching, some with full text

UCL Discovery

Open access material from UCL's publications repository, including theses

Archives catalogue

Records of archival material in UCL's Special Collections

Digital Education Resource Archive (DERA)

Documents on education

Library catalogue

Printed & electronic book and journal titles from UCL's standard catalogue

Journal articles

Papers which have been published in electronic journals

Digital Collections

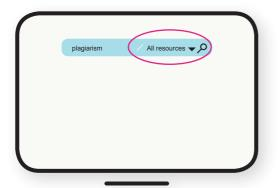
UCL Library Services' digitised documents

UCL Exam Papers


Electronic copies of UCL's Exam Papers

UCL Reading Lists

Records, links and digitised material to support UCL's academic programms



To search for information on a particular topic, leave All resources selected in the drop down menu to the right of the search box to find details of books, journal articles, theses etc.




To search a single resource, limit your search by selecting from the drop down menu. E.g. Select 'journal articles' to search for journal articles available in electronic format.




Click on **View Online** or **Full text available** to link to the online version of the article that you want to read.

UCL subscribes to tens of thousands of e-journals so this sort of search will usually find a lot of results, but you can **apply limits** on the left-hand side, e.g. to those published in the last year or so.



Older Journals

If you are looking for journal articles from twenty years ago or older they may not be available online, so if you have a citation you need to search Journal titles which may be held in print format in our **Store** outside London, and can be ordered via **www.ucl.ac.uk/library/stores**



Books

If you are looking for books you can conduct your search with **All resources** and refine your results to books by clicking the **Books** under **Type** to the left hand side of your search results.



Theses

UCL PhD Theses are held in our **Store** from 1910 to the present and records can be found in Explore.

Links to digital versions may also be available via **UCL Discovery** at **discovery.ucl.ac.uk** and/or **Proquest Dissertations & Theses** which has full text theses from all over the world.

Databases

For in depth literature searching UCL has access to hundreds of subject specific databases such as Medline, PsycInfo, Geobase & Compendex. These allow for more focused research and help you to:

- discover what has been published on a particular subject
- identify journal articles
- identify book chapters in some cases, especially those in edited collections
- save time, as they usually summarise articles in an abstract
- allow you to find out who has cited certain articles
- keep up to date with new publications in your field of interest
- confirm, check or verify bibliographic details in cases of doubt

Databases A-Z are available via: www.ucl.ac.uk/library/databases

- For more information see
 www.ucl.ac.uk/library/electronic-resources/newspapers
- For further information on access and troubleshooting see www.ucl.ac.uk/library/electronic-resources/ejournal-faq
- Unresolved problems can be reported via www.ucl.ac.uk/library/electronic-resources/problem-form

Newspapers

We have access to thousands of current newspapers from around the world via **NexisUK**. Many of these regional, national and international titles go back to the middle of the 1980s.

For earlier publications there are various sources such as **The Times Digital Archive** which covers the period 1785-1985 as well as the **17th-18th Century Burney Collection Newspapers** and **The 19th Century British Library Newspapers**. These are also available in **Gale Primary Sources** along with various other titles including **The Economist**, **The Financial Times**, and **The Illustrated London News**. **The Guardian/Observer Archive** is available via Proquest Historical Newspapers as follows:

The Guardian 1821-2003 The Observer 1791-2003

Newspaper databases can be accessed via **Databases A-Z** (as described above)

General advice on searching

Databases differ from one to another but there are some general tips and considerations below.

- Spend some time thinking about concepts or keywords to describe your topic, before you start.
- Most databases have basic search options where you just enter all your keywords into one search box, and advanced search options where you can enter concepts into multiple search boxes and select the fields you wish to search e.g. title, abstract etc.
- Combine keywords with AND, OR, NOT (or in rarer cases & , _)
 For example:
 - children **AND** adults will find records containing both words
 - children **OR** adults will find records containing either word
 - children NOT adults will find records containing the first word but not the second word
- Truncate concepts using an asterisk * e.g. politic* finds political, politics and politician (NB some databases may use other symbols such as \$ or !)
- Mask characters with a wildcard character such as a question mark ? e.g. wom?n finds women and woman (NB some databases may use an asterisk * for this)
- Combine these elements in one search e.g. "wom?n* AND child*" should find records with women, women's, woman, woman's, womanhood together with child, children, childhood etc
- In some databases, if you put in two words together this will be treated as a phrase. However, in many databases, and indeed in most search interfaces, you will need to add double quotation marks to search for a phrase, e.g. "ancient greece"
- Explore indexes or thesauri which are lists of terms that are used to group records together under the same subject headings for consistency. For example, in medical databases you will often find that records for "heart attack" are grouped under the heading "myocardial infarction".



- Search for authors according to on-screen examples such as Doe J*; Doe-J*; and Doe, J.
- Build up your searches step-by-step by creating what are known as sets. Combine searches by putting the sets together, rather than entering all your keywords into the search box at the start. So, you could do your search on wom?n, then your search on child*, and then access your search history screen where you can combine the two concepts often by typing "#1 AND #2" (which means Set 1 and Set 2). This is particularly useful if you want to narrow your searches as you go along depending on the number of hits you get.
- Use brackets around concepts in a search to determine the order in which you wish the database to look for your terms. This is particularly useful when you have alternative words for one concept e.g. in the search "(education OR learning) AND (adult* NOT child*)" the database will perform the first bracketed search first, then combine it with the second set of brackets in much the same way as you would if you were building up sets.
- All databases allow you to search for keywords in specific fields which are sometimes denoted by two letters e.g. article title (TI), abstract (AB), author(AU), journal title (JN in some databases, SO in others)







